


RESTORATION REPORT

A78/II

PHOTOS



1. The binding of volume II

2. Edges of the volume with the missing clasp at tail









3. Right and left flyleaves






4-5. Dry cleaning of the leaves






6. Preparation of the reconstructed endband





7. The missing stap




8. Replacement of the strap



9. Completion of the headcap with the reconstructed endband





10. Replacement of the strap and clasp with the mended corners



11. Acid free protection paper in front of the illunination